

FENCE\WALL & RETAINING WALL PERMIT APPLICATION

CITY of Fort Calhoun, NE

Building & Safety Department

110 S 14th St Fort Calhoun, NE 68023 Telephone: 402.468.5303 clerk@fortcalhoun.org

Inspection Request: 402.598.3915

	Permit Amount	Receipt Number		Permit Number				
JOB SITE ADDRESS:	PARCEL NUMBER	:						
LEGAL DESCRIPTION: Attachment				ACREAGE:				
ZONING DISTRICT: R-1 Single Family Residential District R-2 Two Family Reside RM Single Family Mobile/Manufactured Home Residential District Image: Commercial District C-1 Town Center District C-2 General Commercial District C-3 U I-1 General Industrial District I-2 Industrial District Other:	rban Corridor District	3 Multiple Family F cultural District	Resident	tial District Rural Residential				
PROPERTY OWNER:	PH	PHONE NUMBER:						
PROPERTY OWNERS ADDRESS:	ST	ATE:	ZIP CODE:					
GENERAL CONTRACTOR NAME: ST	ATE LICENSE #:	PH	PHONE NUMBER:					
CONTRACTOR MAILING ADDRESS:		ST	ATE:	ZIP CODE:				
Class of Work: New Addition Alteration Repair Replacement The wall/fence as described below is totally within the boundaries of the property. Yes No The wall/fence as described below is located on the property line. Yes No CONSTRUCTION INFORMATION PROPOSED CONSTRUCTION DESCRIPTION: ESTIMATED CONSTRUCTION COST: \$								
PERMIT FEES				AMOUNTS				
Fence and\or Walls (\$ 30.00)		Fee	\$					
Retaining Walls (\$ 30.00)		Fee	\$					
		Total Amoun	t \$					
I have indicated all natural and man-made water courses which may have impact on or be impacted by the proposed retaining wall, block wall or fence. I understand and agree that should the City of Fort Calhoun determine that this retaining wall, block wall or fence be detrimental to the safe flow of any water course, this permit will be rendered invalid immediately. I further agree that if I fail to adhere to the above requirements, the retaining wall, block wall or fence may be abated, removed or altered at my expense. I certify that I have read this Application and state that the above information is correct. I agree to comply with the City ordinances and state laws relating to building construction.								
APPLICANTS SIGNATURE E	DATE							
Issu	ed By:		Date:					

Please make certain that you want to proceed with this project when you submit your application. The fees that you submit are not refundable once the application is submitted.

REQUIRED SITE PLAN:

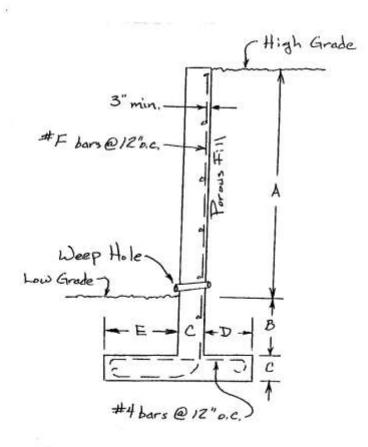
Two (2) copies of Site Plan must include all dimensions, (scale: 1" = 20'-0") including location of fence\wall in reference to the property line and all building locations of sufficient clarity. All easements must be shown on site plan and location, type, and height. Drawings must be submitted along with a completed permit application form.

EXAMPLE DETAIL OF RETAINING WALL

REINFORCED CONCRETE RETAINING WALLS CANTILEVER TYPE

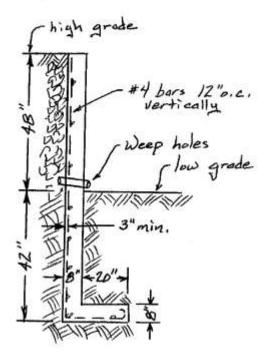
A	В	С	D	E	F
10'	30"	12"	26"	38"	#8
8'	31"	11"	21"	34"	#6
6'	33"	9"	18"	25"	#6
4'	34"	8"	12"	14"	#4


Weep Holes to be two inch p.v.c. at ten feet on center.



REINFORCED CONCRETE RETAINING WALLS

Designs are based on adequate soil to resist to pressure and an angle of repose of thirty-three degrees, which is for average soil. Horizontal bars to prevent cracking are to be #3 rods, at two feet on center, with construction joints thirty feet apart. If construction joints are omitted, heavier bars must be used. No surcharge has been figured in the design of these walls.





Plan Views Construction Joint